About the Oji Group

Management Philosophy, Purpose

Management Philosophy

Creation of Innovative Value

Innovation is essential for the Oji Group to make a big leap forward. Changes must take place in the research and technological development leading up to revolutionary new products. At the same time, our organizational systems and the behaviors of each and every employee need to be transformed. We will promote "challenging manufacturing" based on novel ideas and fulfill society's latent needs.

Contribution to the Future and the World

The Oji Group comprises a diverse range of businesses. We have grown into a global corporate group, with an overseas sales ratio above 30%. The Group will continue to provide innovative value to all countries, regions, and societies and create a new future through proactive global expansion in Asian and other countries.

Harmony with Nature and Society

Resource circulation based on forest resources is the foundation of the Oji Group. We will advance our initiatives such that the business activities themselves contribute to a sustainable society. The initiatives include using vast areas of company-owned forest in and outside Japan for multiple purposes and reducing the environmental burden at manufacturing sites.

Corporate Slogan



"Beyond the Boundaries"

This slogan expresses the Oji Group's commitment to actively go beyond the "boundaries" of business domains, countries, and the respective capabilities of individual employees to contribute to the future, society, and the world, as well as the determination of all Group members to maximize corporate value as a truly global company.

Grow and manage the sustainable forest,
Develop and deliver the products from
renewable forest

And

Oji will bring this world a brighter future filled with hope

Purpose

The forest grown and managed sustainably not only absorbs and fixes carbon dioxide, but also mitigates floods, cultivates water sources such as water purification and prevents natural disaster in addition to its contribution to biodiversity, healing and health enhancement of people.

The products derived from wood utilizing forest resources are made of renewable materials and able to substitute for plastic, films and fuel derived from fossil resources.

Oji Group will confront global warming and environmental issues, and bring this world a brighter future filled with hope by growing and managing the sustainable forest and by developing and delivering the products utilizing renewable forest resources.

Chugoku 13,000 ha

Management Philosophy, Purpose Oji Group at a Glance

Oji Group at a Glance -Oji Forests in Japan-

Our forest plantation started over a century ago.

Trees are a renewable resource that can replace petroleum. The forests in which these trees grow nurture a wide variety of plants and animals, purify water, and help build soil. All kinds of trees absorb carbon dioxide while releasing oxygen through the process of photosynthesis.

The Oji Group's forest plantation business began around 1893 in the Tenryu River basin (Shizuoka Prefecture). By 1914, it owned approximately 1,700 ha of forests. In the 1930s, before global environmental issues became a focus of attention, then-President Ginjiro Fujiwara advocated that "those who use trees are responsible for planting them." Based on this unwavering business philosophy, the Oji Group has continued to grow and manage sustainable forests.

Today, Oji Forests in Japan have grown to approximately 190,000 ha.

Hokkaido 128,000 ha

Tohoku **4,000** ha

Chubu/Kanto 21,000 ha

Kinki 13,000 ha

Shikoku 3,000 ha

Kyushu **7,000** ha

Oji Forests in Japan

188,000 ha

(≒ Area of Osaka Prefecture)



Ginjiro Fujiwara, then 86 years old, inspecting a company-owned forest in Hokkaido in 1955.

Economic value*

¥550.0 billion/year

Calculation based on the methodology used in the Forestry Agency of Japan's 2000 Valuation of the Public Benefit Functions of Forests (calculated by multiplying the Forestry Agency's estimated national valuation by the ratio of Oji Holdings' forest area to the national forest area). Some calculation units and evaluation methods were updated where possible (water resource cultivation function biodiversity conservation function), and air quality conservation function).

Value Creation Strategy by Business Human Resource Strategies

Green Innovation

Efforts to Address Environmental and Social Issues

Governance

Data Section

Management Philosophy, Purpose Oji Group at a Glance

Oji Group at a Glance -Oji Forests Expanding across the Globe-

With the growing dependence on overseas woodchips during the 1960s, the need for forest plantation businesses outside Japan had been growing in a bid to secure resources for the long term. Beginning with the establishment of Pan Pac Forest Products Ltd. in New Zealand, a company engaged in the manufacture of lumber materials and pulp, in 1971, the Oji Group took steps to expand its overseas network with the establishment of such companies as Celulose Nipo-Brasileira S.A. (CENIBRA) in Brazil and Quy Nhon Plantation Forest Company of Vietnam Ltd. (QPFL) in Vietnam. Today, Oji Forests have expanded both in Japan and across the globe to 640,000 ha.

To make the most of the forest resources that have been carefully nurtured for more than a century, we will work to provide not only paper, our original business, but also new value through the supply of new products, including new materials derived from wood. At the same time, we will continue to cultivate healthy forests and put forward solutions to environmental and social issues.

Job creation of forest plantation business at overseas Group companies

Approx.13,000

Forest maintenance and management expenses in Japan and overseas

¥16.3 billion/year

Oji Forests
all over the world

635,000 ha

(= approx. 3 times the area of Tokyo)

Production forests
472,000 ha

Conservation forests
163,000 ha

Japan 188,000 ha
Production forests 177,000 ha
Conservation forests 11,000 ha

Indonesia **82,000** ha

Production forests 63,000 ha
Conservation forests 19,000 ha

◆ Acquired in July 2024 Uruguay **35,000** ha

Production forests 20,000 ha Conservation forests 15,000 ha

Australia 7,000 ha

Production forests 6,000 ha
Conservation forests 1,000 ha

New Zealand 61,000 ha

Production forests 52,000 ha
Conservation forests 9,000 ha

Note: Production forests: Forests primarily for producing forest products in consideration of environmental conservation.

Conservation forests: Forests primarily for environmental conservation, including protecting biodiversity and watershed.

- 05 -

Vietnam 12.000 ha

Production forests
Conservation forests

Brazil 250,000 ha
Production forests

143,000 ha Conservation forests 107,000 ha

CENIBRA in Brazil

Management Philosophy, Purpose Oii Group at a Glance

Oji Group at a Glance -Paper and Paperboard Market Trends in Japan-

After peaking in 2000, domestic demand for paper and paperboard in Japan has continued to decline since the Lehman Shock, Domestic demand for newsprint, as well as printing and publication paper. which has been significantly impacted by the trend toward digitalization, has fallen to nearly half the peak level recorded in 2000. Going forward, the continued downturn in demand is inevitable. In contrast, trends in paperboard, including containerboard, remain firm owing to the stable demand for food and home electronics applications and the spread of e-commerce.

Recognized as the No. 1 paper and paperboard manufacturer in Japan in terms of total production volume, the Oji Group was quick to focus its attention on paperboard. Over an extended period, we have

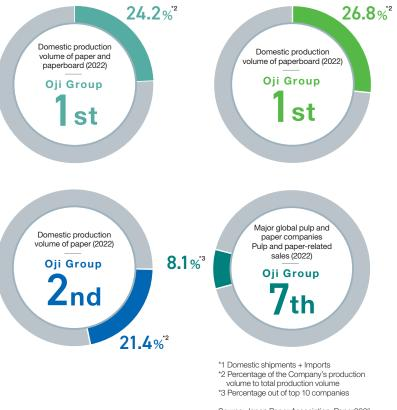
worked to steadily expand this business and increase paperboard production volume through M&As and production system restructuring. The Group led the production volume of paperboard in Japan in 2022.

In recent years, sustainable materials have attracted increased interest with growing global awareness of the environment. Against this backdrop, demand for paper and paperboard is expected to expand especially in the packaging field.

Recognizing these changes in society as an opportunity for growth, the Oji Group will work to enter new fields through its carefully nurtured forest and human resources and innovation.

Paper and paperboard demand*1 in Japan (Million tons) Paper and paperboard domestic demand in Japan (left axis) (%) - 120 -O- Paper (The value of Year 2000 is base value 100.) (right axis) 2000 -O- Paperboard (The value of Year 2000 is base value 100.) (right axis) Domestic demand 32 million tons 30 -- 100 2023 Domestic 25 demand 21.34 million tons - 60

Oji Group's share of domestic production volume and global sales



What the Oji Group Aims for and Roadmap

Value Creation Story

Value Creation Strategy by Business Human Resource Strategies

Green Innovation

Efforts to Address Environmental and Social Issues

Governance

Data Section

Management Philosophy, Purpose Oii Group at a Glance

Oji Group at a Glance -Business Overview-

The Oji Group is building a business portfolio that is finely attuned to changes in the structure of demand.

We intend to strengthen our business foundation while continuing to improve our mainstay businesses. At the same time, we will work to expand into new domains and to appropriately transform our portfolio.

Others

Domestic 15 companies

Overseas 2 companies

- Trading, logistics, engineering, real estate, and liquid packaging carton businesses
- New business development

- ¥316.1 billion Net sales ¥5.8 billion Operating profit
- ¥12.5 billion Capital investment
- •R&D expenses ¥6.3 billion
- Depreciation and ¥4.4 billion amortization

Printing and Communications Media

Domestic 7 companies

Overseas company

- Newsprint business
- Printing and publication paper business
- Communications paper business
- Net sales
- Operating profit
- Capital investment

¥359.6 billion

¥19.6 billion

¥54.8 billion

- Depreciation and ¥7.6 billion amortization

Forest Resources and **Environment Marketing**

Domestic 19

Overseas 30 companies

- Pulp business
- Forest plantation business
- Energy business Lumber processing
- business Starch and saccharification business

- Net sales
- Operating
- profit
- Capital investment
- amortization
- R&D expenses ¥0.5 billion Depreciation and ¥25.4 billion





¥299.4 billion

•R&D expenses ¥0.7 billion



¥1,696.3 billion



18.0%



Household and **Industrial Materials**

Industrial Materials

Overseas 44 companies

- Corrugated container business
- business

Consumer Products

Domestic company

Overseas 6 companies

- Household paper business
- Disposable diaper

Domestic 43 companies

- Folding carton
- Paper bag business

Household and

- business

¥798.7 billion Net sales

Operating ¥21.2 billion profit

¥36.6 billion

- Capital investment
- R&D ¥0.4 billion expenses
- Depreciation ¥33.4 billion amortization

Functional Materials

Domestic 10 companies

Overseas 22 companies

- Specialty papers business Imaging media
- business Adhesive products
- business Film business
- Net sales ¥227.5 billion ¥9.1 billion Operating profit
- ¥10₋5 billion Capital investment
- ¥2.6 billion R&D expenses
- Depreciation ¥8.8 billion and amortization

- 1. Business results and number of consolidated subsidiaries data as of March 31, 2024.
- 2. Total net sales include adjustments (primarily those for internal transactions). Non-consolidated net sales, net sales composition ratio, and operating profit do not include adjustments (primarily those for internal transactions).

What the Oji Group Aims for and Roadmap

Value Creation Story

Value Creation Strategy by Business Human Resource Strategies Green Innovation

Efforts to Address Environmental and Social Issues

Governance

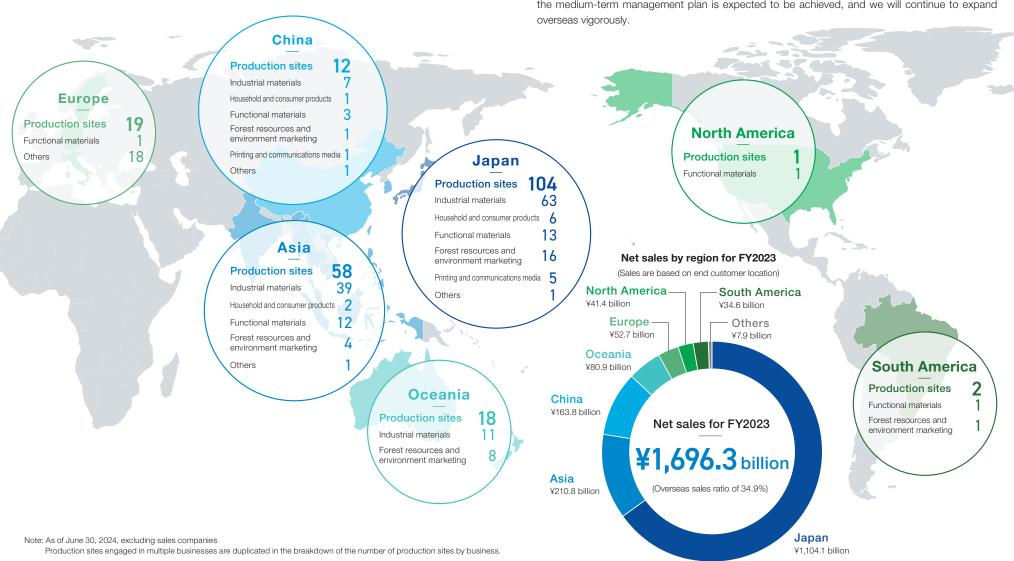
Data Section

Management Philosophy, Purpose Oji Group at a Glance

Oji Group at a Glance -Production Sites and Net Sales by Region-

The Oji Group maintains 104 production sites in Japan and 110 sites in 23 countries overseas, and is developing a wide variety of products for the global market.

IPI based in Italy and Walki based in Finland were recently included in the Group as a part of efforts to expand the packaging business. Our overseas sales ratio target of 40% for FY2024 in the medium-term management plan is expected to be achieved, and we will continue to expand overseas vigorously.



What the Oji Group Aims for and Roadmap

Value Creation Story

Value Creation Strategy by Business Human Resource Strategies

Green Innovation

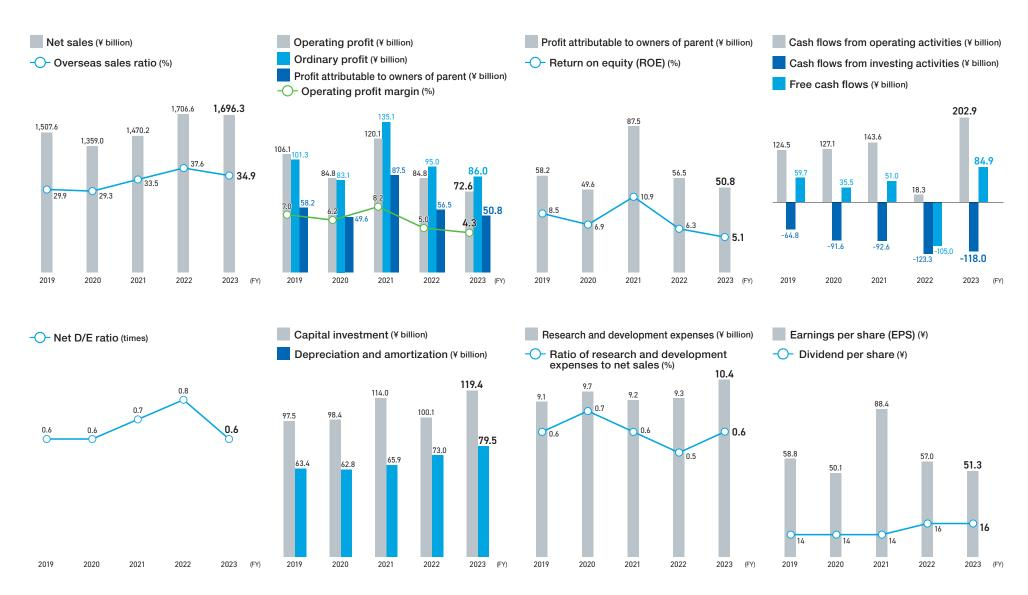
Efforts to Address Environmental and Social Issues

Governance

Data Section

Management Philosophy, Purpose Oji Group at a Glance

Oji Group at a Glance -Financial Highlights-



What the Oji Group Aims for and Roadmap

Value Creation Story

Value Creation Strategy by Business Human Resource Strategies

Green Innovation

Efforts to Address Environmental and Social Issues

Governance

Data Section

Management Philosophy, Purpose Oji Group at a Glance

Oji Group at a Glance -Non-financial Highlights-

